Compact medium speed thick film thermal printhead (8dots / mm)

KD2003-CG10A

KD2003-CG10A is suitable for devices, such as high-speed POS and label printer applications, that require thermal printheads capable of higher printing rates. Improved power circuit design means that with heavier current it is possible to print at speeds as high as 150 mm/s. The GK Series is the thus ideal for label printers that need high printing rates.

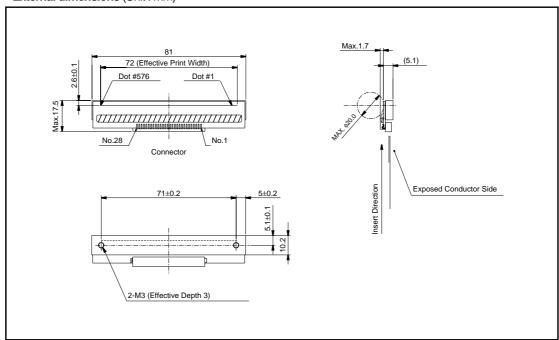
Applications

POS terminals, Label printers, CAT terminals, Multi-purpose small-sized printers

Features

- 1) Using a special compact partial glaze and new heating element structure, achieves high-speed printing at 150 mm/s.
- 2) The use of the newly developed highly-durable conductive protective film has improved countermeasures against static electricity.
- 3) The VH and GND sections of the power circuitry have been strengthened so that heavier current can be applied.
- 4) Ultra small connectors, designed to conform with FFCs, and miniature driver chips have been used. Although the resulting printheads are surprisingly compact and lightweight, they can be used with large platens of up to 20 mm in diameter.
- 5) One rank resistance value of $800\Omega \pm 3\%$ eliminates the inconvenience of rank selection.
- 6) The required driving voltage of 3.15 to 5.25V allows wide range of power supply voltage setting. This also allows multiple choice of electronic components for printers.
- 7) 2-inch, 3-inch and 4-inch series are available.

●External dimensions (Unit: mm)



●Equivalent circuit

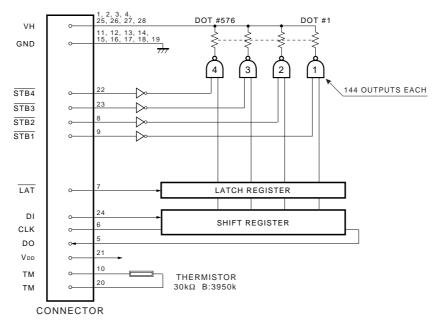


Fig.1

Pin assignments

No.	Circuit		
1	VH		
2	VH		
3	VH		
4	VH		
5	DO		
6	CLK		
7	LAT		
8	STB2		
9	STB1		
10	TM		
11	GND		
12	GND		
13	GND		
14	14 GND		

No.	Circuit		
15	GND		
16	GND		
17	GND		
18	GND		
19	GND		
20	TM		
21	VDD		
22	STB4		
23	STB3		
24	DI		
25	VH		
26	VH		
27	VH		
28	VH		

Timing chart

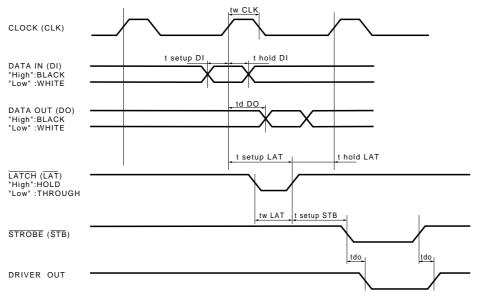
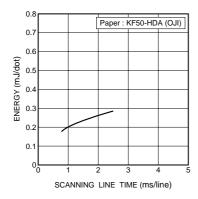


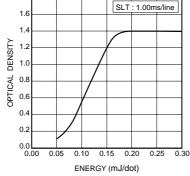
Fig.2

Characteristics

Parameter		Typical	Unit
Effective printing width		72.0	mm
Dot pitch	_	0.125	mm
Total dot number	_	576	dots
Average resistance value	Rave	800	Ω
Applied voltage	Vн	24.0	V
Applied power	Po	0.59	W/dot
Print cycle	SLT	1.0	ms
Pulse width	Ton	0.43	ms
Maximum number of dots energized simultaneously	_	288	dots
Maximum clock frequency	_	16	MHz
Maximum roller diameter	_	ф20.0	mm
Running life / pulse life	_	50/5×10 ⁷	km/pulses
Operating temperature	_	5 to 45	°C

•Electrical characteristic curves





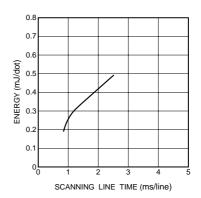


Fig.3 Adaptive speed chart

Fig.4 Representative density curve

Fig.5 Maximum energy curve

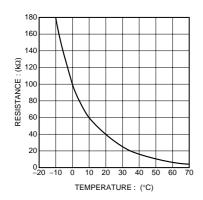


Fig.6 Thermistor curve

Notes

- No technical content pages of this document may be reproduced in any form or transmitted by any
 means without prior permission of ROHM CO.,LTD.
- The contents described herein are subject to change without notice. The specifications for the
 product described in this document are for reference only. Upon actual use, therefore, please request
 that specifications to be separately delivered.
- Application circuit diagrams and circuit constants contained herein are shown as examples of standard
 use and operation. Please pay careful attention to the peripheral conditions when designing circuits
 and deciding upon circuit constants in the set.
- Any data, including, but not limited to application circuit diagrams information, described herein are intended only as illustrations of such devices and not as the specifications for such devices. ROHM CO.,LTD. disclaims any warranty that any use of such devices shall be free from infringement of any third party's intellectual property rights or other proprietary rights, and further, assumes no liability of whatsoever nature in the event of any such infringement, or arising from or connected with or related to the use of such devices.
- Upon the sale of any such devices, other than for buyer's right to use such devices itself, resell or
 otherwise dispose of the same, no express or implied right or license to practice or commercially
 exploit any intellectual property rights or other proprietary rights owned or controlled by
- ROHM CO., LTD. is granted to any such buyer.
- Products listed in this document are no antiradiation design.

The products listed in this document are designed to be used with ordinary electronic equipment or devices (such as audio visual equipment, office-automation equipment, communications devices, electrical appliances and electronic toys).

Should you intend to use these products with equipment or devices which require an extremely high level of reliability and the malfunction of with would directly endanger human life (such as medical instruments, transportation equipment, aerospace machinery, nuclear-reactor controllers, fuel controllers and other safety devices), please be sure to consult with our sales representative in advance.

About Export Control Order in Japan

Products described herein are the objects of controlled goods in Annex 1 (Item 16) of Export Trade Control Order in Japan.

In case of export from Japan, please confirm if it applies to "objective" criteria or an "informed" (by MITI clause) on the basis of "catch all controls for Non-Proliferation of Weapons of Mass Destruction.

